Passion for Innovation. Compassion for Patients.™



Top Management Presentation Financial Results for FY2016 Q2 (April 1 - September 30, 2016)

DAIICHI SANKYO CO., LTD

Joji Nakayama President and CEO

November 1, 2016

Forward-Looking Statements



Management strategies and plans, financial forecasts, future projections and policies, and R&D information that Daiichi Sankyo discloses in this material are all classified as Daiichi Sankyo's future prospects. These forward looking statements were determined by Daiichi Sankyo based on information obtained as of today with certain assumptions, premises and future forecasts, and thus, there are various inherent risks as well as uncertainties involved. As such, please note that actual results of Daiichi Sankyo may diverge materially from Daiichi Sankyo's outlook or the content of this material. Furthermore, there is no assurance that any forward-looking statements in this material will be realized. Regardless of the actual results or facts, Daiichi Sankyo is not obliged and does not have in its policy the duty to update the content of this material from the date of this material onward.

- Daiichi Sankyo takes reasonable care to ensure the accuracy of the content of this material, but shall not be obliged to guarantee the absolute accuracy, appropriateness, completeness and feasibility, etc. of the information described in this material. Furthermore, any information regarding companies, organizations or any other matters outside the Daiichi Sankyo Group that is described within this material has been compiled or cited using publicly available information or other information, and Daiichi Sankyo has not performed in-house inspection of the accuracy, appropriateness, completeness and feasibility, etc. of such information, and does not guarantee the accuracy thereof.
- The information described in this material may be changed hereafter without notice. Accordingly, this material or the information described herein should be used at your own judgment, together with any other information you may otherwise obtain.
- This material does not constitute a solicitation of application to acquire or an offer to sell any security in the United States,
 Japan or elsewhere.
- This material disclosed here is for reference purposes only. Final investment decisions should be made at your own discretion.
- Daiichi Sankyo assumes no responsibility for any damages resulting from the use of this material or its content, including without limitation damages related to the use of erroneous information.





FY2016 Q2 Financial Results

FY2016 Revised Consolidated Forecast

Progress of 5-Year Business Plan





FY2016 Q2 Financial Results

Overview of FY2016 Q2 Results



(JPY Bn)


	FY2015 Q2 YTD Results	FY2016 Q2 YTD Results	YoY
Revenue	478.8	458.0	<u>-4.3%</u> -20.8
Cost of Sales	148.9	147.3	-1.7
SG&A Expenses	144.5	141.7	-2.8
R&D Expenses	88.4	95.8	+7.4
Operating Profit	97.0	73.3	-24.5%
Profit before Tax	90.8	71.9	-18.9
Profit attributable to owners of the Company	70.7	49.0	<u>-30.7%</u> -21.7
Currency USD/JPY	121.80	105.35	-16.45
Rate EUR/JPY	135.07	118.22	-16.85

Revenue



Decreased by 20.8 Bn JPY

- Increase in Japan, Luitpold and Europe
- Decrease in DSI and ASCA
- Negative forex impact by yen appreciation



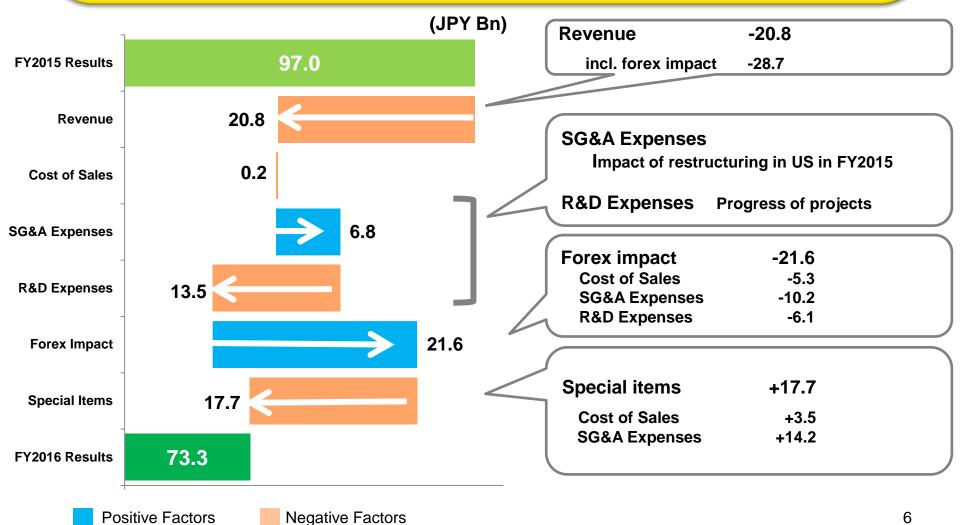
* Increase 2.3 Bn JPY excluding negative impact of 5.5 Bn JPY in Venezuela **Forex impact USD: -17.8, EUR: -5.3, ASCA: -5.5

Operating Profit



Decreased by 23.7 Bn JPY

- Decrease in revenue
- Increase in R&D expenses by progress of projects, and special items included in FY2015
- SG&A cost reduction and positive forex impact on expenses



Special Items



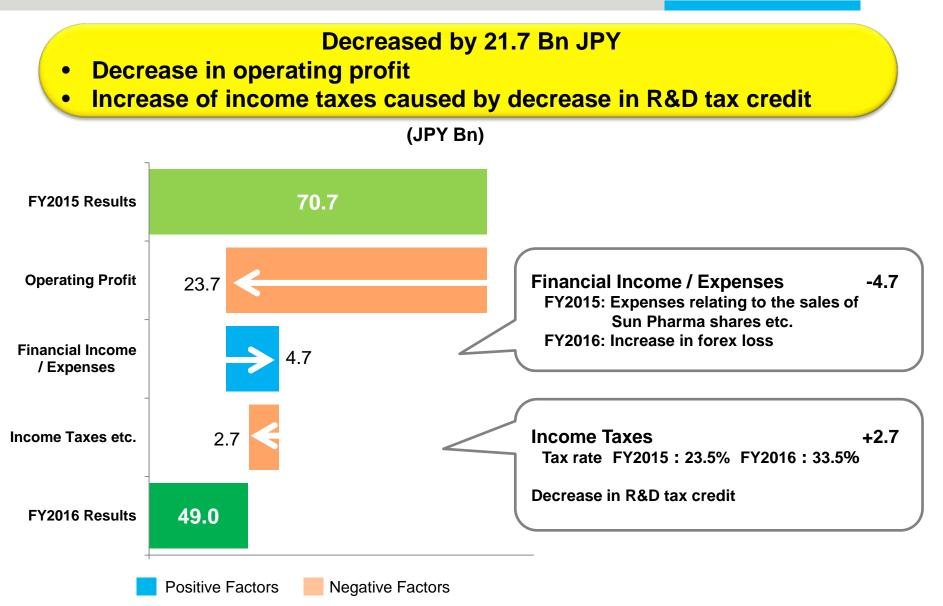
(JPY Bn)

	FY2015 Q2 YTD Resul	ts	FY2016 Q2 YTD Re	esults	YoY
Cost of Sales	Gain on sales of subsidiary Gain on sales of fixed assets	-2.4 -1.1		-	+3.5
SG&A Expenses	Gain on sales of fixed assets	-8.2	Restructuring costs	6.0	+14.2
R&D Expenses		-		-	-
Total		-11.7		6.0	+17.7

-: Cost decrease items

Profit Attributable to Owners of the Company





*Excl. increase and decrease of share of profit or loss of investments accounted for using the equity method and non-controlling interests

Major Business Units



(JPY Bn)

	FY2015 Q2 YTD Results	FY2016 Q2 YTD Results	ΥοΥ	vs. Forecast* (%)
Japan	227.8	239.0	+11.2	47.8%
Daiichi Sankyo Healthcare	24.6	32.2	+7.6	49.5%
Daiichi Sankyo Inc.	93.4	70.3	-23.1	53.2%
Olmesartan	57.1	36.7	-20.5	53.9%
Welchol	24.2	19.5	-4.7	54.1%
Effient	10.6	10.8	+0.2	-
Savaysa	-0.2	0.9	+1.1	57.0%
Movantik	0.6	1.9	+1.3	-
Luitpold	46.4	41.7	-4.7	50.3%
Venofer	16.0	13.9	-2.2	55.5%
Injectafer	7.9	11.1	+3.2	46.2%
Daiichi Sankyo Europe	39.2	37.0	-2.3	56.0%
Olmesartan	30.2	24.7	-5.6	61.7%
Efient	2.2	4.2	+2.0	-
Lixiana	0.2	3.3	+3.1	41.2%
Asia, South and Central America (ASCA)	42.7	34.0	-8.7	48.6%

* Calculated based on new forecast updated in Oct.

Major Products in Japan



(JPY Bn)

		FY2015 Q2 YTD Results	FY2016 Q2 YTD Results	ΥοΥ	vs. Forecast* (%)
Nexium	ulcer treatment	38.7	42.0	+3.4	50.7%
Olmetec	antihypertensive agent	36.2	34.9	-1.3	51.3%
Memary	Alzheimer's disease treatment	20.5	23.4	+2.9	45.9%
Loxonin	anti-inflammatory analgesic	24.4	18.8	-5.6	50.9%
Tenelia	type 2 diabetes mellitus inhibitor	5.3	11.8	+6.4	42.0%
Lixiana	anticoagulant agent	5.4	11.5	+6.1	46.0%
Rezaltas	antihypertensive agent	8.9	8.8	-0.1	46.5%
Pralia	treatment for osteoporosis	5.4	8.3	+2.9	51.8%
Ranmark	treatment for bone complications caused by bone metastases from tumors	5.9	6.8	+0.9	52.2%
Inavir	anti-influenza treatment	0.0	0.6	+0.5	4.3%
Cravit	synthetic antibacterial agent	9.0	7.3	-1.7	56.4%
Omnipaque	contrast medium	8.5	7.2	-1.3	59.7%
Urief	treatment for dysuria	5.7	5.8	+0.1	52.3%
Artist	treatment for hypertension, angina pectoris and chronic heart failure	7.9	5.7	-2.2	51.9%
Mevalotin	antihyperlipidemic agent	7.0	5.5	-1.5	54.5%
Efient	antiplatelet agent	1.8	4.9	+3.1	49.0%

* Calculated based on new forecast updated in Oct.



FY2016 Revised Consolidated Forecast

FY2016 Revised Consolidated Forecast



			(JPY Bn)	
	FY2016 Forecast (as of May.)	FY2016 Forecast (as of Oct.)	vs. Forecast (as of May.)	Major factors -Forex impact -25.0 -Japan +9.0
Revenue	920.0	920.0	0.0	-Overseas +16.0
Cost of Sales	320.0	307.0	-13.0	Major factors -Forex impact -9.0 -Cost reduction -6.0
SG&A Expenses	310.0	313.0	+3.0	-Increase of COGs by increase of volume +2.0
R&D Expenses	190.0	200.0	+10.0	Major factors -Forex impact -10.0
Operating Profit	100.0	100.0	0.0	-Increase of promotion (incl. new products) and others +13.0
Profit before Tax	100.0	100.0	0.0	Major factors
Profit attributable to owners of the Company	65.0	65.0	0.0	-Forex impact -6.0 -Acceleration of RD and edoxaban LCM +16.0
Currency USD/JPY Rate EUR/JPY	110.00 125.00	102.67 114.11	Assumption of curre	ency rate for Q3 and Q4 IR/JPY:110



Progress of 5-Year Business Plan

Business Strategy



Strategic Target 1 : Grow Edoxaban

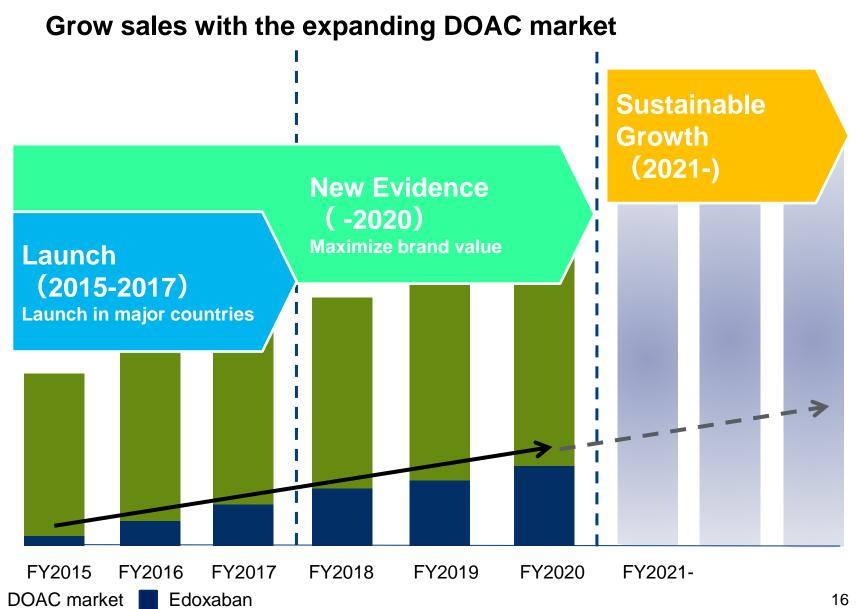
- Strategic Target 2 : Establish Oncology Business
- Strategic Target 3 : Grow as No.1 company in Japan
- Strategic Target 4 : Expand US Businesses
- Strategic Target 5 : Continuously Generate Innovative Medicine Changing Standard of Care (SOC)
 - Strategic Target 6 : Enhance Profit Generation Capabilities



Strategic Target 1 : Grow Edoxaban


Growth of Edoxaban





Edoxaban: Launch & Alliance





Partner with MSD*** in EU

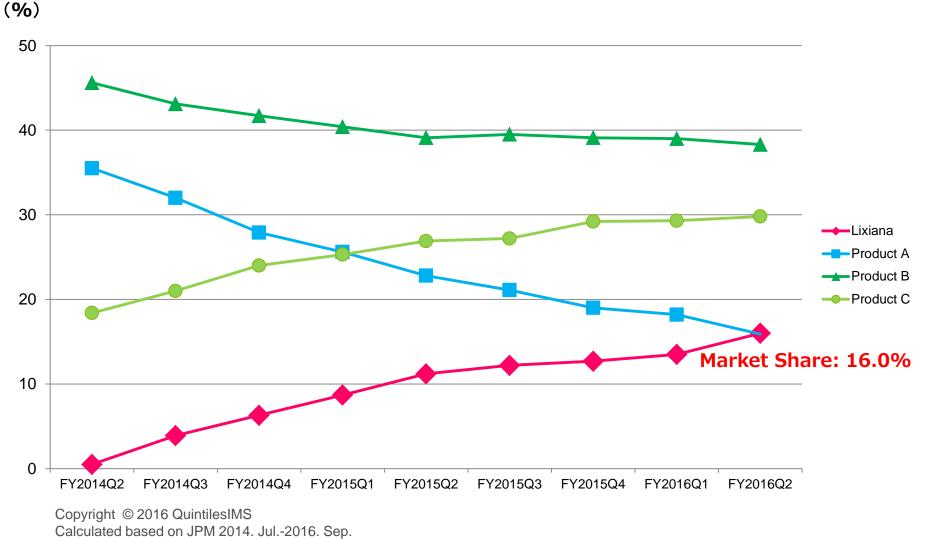
*Copyright © 2016 QuintilesIMS. Calculated based on IMS MIDAS Sales Data Reprinted with permission

Canadian Subsidiary of LES LABORATORIRES SERVIER *MSD: <u>Merck Sharp and Dohme</u> European Subsidiary of Merck & Co., Inc.

Edoxaban: Growth in Japan



Latest market share reached: 16.0% (Jul. 2016 - Sep. 2016)



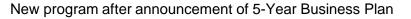
Reprinted with permission

Edoxaban Clinical Research Program (1)



Ongoing randomized controlled trials in various clinical settings


	Clinical Setting (Comparator)	Primary Outcome	Primary Completion
ENSURE-AF	Cardioversion (enoxaparin/warfarin)	Stroke, SEE, MI, CV mortalityMajor and CRNM bleeding	Presented at ESC 2016
ENTRUST-AFPCI	PCI (VKA)	 Major and CRNM bleeding 	Nov. 2018
ELIMINATE-AF	Cardiac ablation (VKA)	 Composite of All cause mortality, Stroke and Major bleeding Major bleeding 	Dec. 2018
ENVISAGE-TAVI AF	Transcatheter aortic valve implantation (VKA)	Net adverse clinical eventsMajor bleeding	May. 2020
ELDERCARE-AF	80 years or older who are ineligible for current OAC therapy (placebo)	Stroke, SEE	Dec. 2019
HokusaiVTE	VTE associated with cancer (dalteparin)	Recurrent VTEClinically relevant bleeding	Dec. 2017



Edoxaban Clinical Research Program (2)



Ongoing non-interventional studies to generate real-world data with more than 60,000 patients







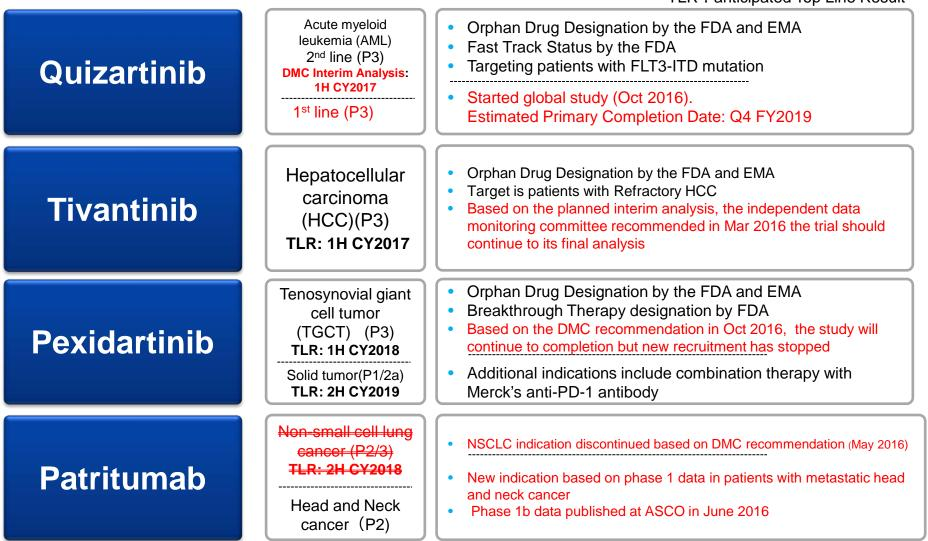
Strategic Target 2 : Establish Oncology Business

Progress in Late Stage Pipeline



Summary of update since 5YBP publication written in red

TLR : anticipated Top Line Result



Progress in Early Stage Pipeline




Summary of update since 5YBP publication written in red

DS-8201 (HER2-ADC)	Solid tumor (P1)	 Demonstrated activity in patients resistant to Herceptin or Kadcyla Validates DS proprietary ADC* technology Early phase 1 data reported at ESMO Congress (Oct 2016) Antibody Drug Conjugate
DS-3201 (EZH1/2)	Non-Hodgkin's lymphoma (incl. adult T-cell leukemia) (P1)	 Targeted epigenetics** Goal is eradication of cancer stem cells FIC as an EZH 1 / 2 dual inhibitor Phase 1 study is ongoing (Mar 2016) Completion of phase 1 anticipated in FY2018 ** chemical modification of DNA or histone leading to a change in gene expression
DS-3032 (MDM2)	Solid tumor Hematologic tumor(P1)	 FIC MDM2 inhibitor Target is cancer with MDM2 gene amplification / Wt p53 Based on early phase 1 data, liposarcoma (LPS), may be selected as a potential indication for further development
DS-6051 (NTRK/ROS1)	Solid Tumor (Lung cancer) (P1)	 ROS1 fusion is a major driver mutations in lung cancer Phase 1 is anticipated to complete in FY2017 (US/JP) Early Phase 1 data presented at AACR in April 2016. Program is utilizing SCRUM-Japan^{***} for patient selection in Japan

***SCRUM-Japan: National project led by National Cancer Center Japan to screen oncogenic abnormality of cancer patients in order to provide the best-fit medicines to them



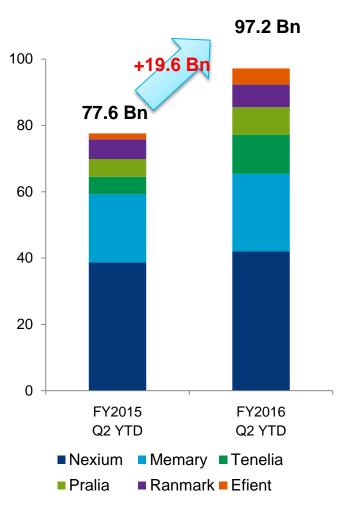
Strategic Target 3 : Grow as No.1 company in Japan



Grow as No.1 company in Japan



Many of innovative major products reached No. 1 share and continue to expand market share



Nexium (ulcer treatment)

Reached No. 1 share in Jan. 2014 with rapid expansion and continue to expand market share

Memary (Alzheimer's disease treatment)

Reached No. 1 share in Jan. 2016 catching up with Aricept

Pralia (treatment for osteoporosis)

In highly competitive market, reached No. 1 share in Feb. 2016 and continue to expand market share

Ranmark (treatment for bone complications caused by

bone metastases from tumors)

Reached No. 1 share in May 2014 and continue to expand market share promoting appropriate use

Other Updates



Launched anti epilepsy VIMPAT and filed an new indication

Launched in Aug. 2016 as an adjunctive therapy in the treatment of partial-onset seizures in patients with epilepsy and filed in Aug. 2016 for partial amendment of approval to add a new indication in mono therapy for partial-onset seizure in patients with epilepsy.

Biosimilars in-licensed from Amgen

 Signed in Jul. 2016 an exclusive agreement to commercialize nine biosimilars in Japan, which include adalimumab (Humira), bevacizumab (Avastin) and trastuzumab (Herceptin).

Ranked No. 1 on MR activities by physicians

For four consecutive years Daiichi Sankyo has been ranked in Japan as No.1 company by all surveyed physicians and cardiologists in an overall assessment on MR activities surveyed by ANTERIO Inc..



Strategic Target 4 : Expand US Businesses

DSI: Licensed abuse-deterrent opioids



Licensed two abuse-deterrent formulations including MorphaBond[™]

	MorphaBond™	The agreement also provides		
Compound	Morphine ER (ADF*)	Daiichi Sankyo, Inc. with the rights to commercialize a		
Development Stage	Approved in US (Oct 5, 2015)	separate investigational Inspirion compound in the U.S., if approved by the U.S.		
Indication	Management of severe pain: •severe enough to require daily, around-the-clock, long-term opioid treatment and for which alternative options are inadequate	Food and Drug Administration (FDA). Both MorphaBond and the second product feature		
Dosage Form	Tablet(15, 30, 60, 100 mg)	SentryBond™, a unique, patent-protected abuse- deterrent technology.		
Territory	US			

The Epidemic of Opioid Prescription Abuse is Real in US

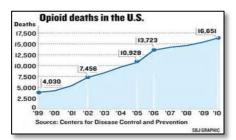




12,000,000 non-medical Rx opioid users*in 2010




425,000 ER visits from accidental opioid overdoses* in 2010



16,650 fatal overdoses involving Rx opioids* in 2010

How Does Abuse Occur?

- The intent of abusers is to extract the opioid as fast as possible, seeking to elicit a high •
- People attempt to crush, grind, melt ۲
- Abuse and misuse via injection or insufflation •



& Pestle

Growing number of federal and state initiatives to address the epidemic of abuse

Abuse Deterrent Formulations (ADF) are one part of the multifaceted solution to the opioid epidemic

- FDA has created a multi-faceted Action Plan. They are on record stating it has the authority to remove non-ADF opioids from the market once an ADF version becomes available
- FDA recently announced all NDAs without an ADF will have an advisory committee meeting
- DEA has aggressively worked to close down "pill mills" in the U.S.
- 27 states introduced legislation requiring ADF formulations to be comparably accessible as non-ADF formulations; and 5 states have passed legislation



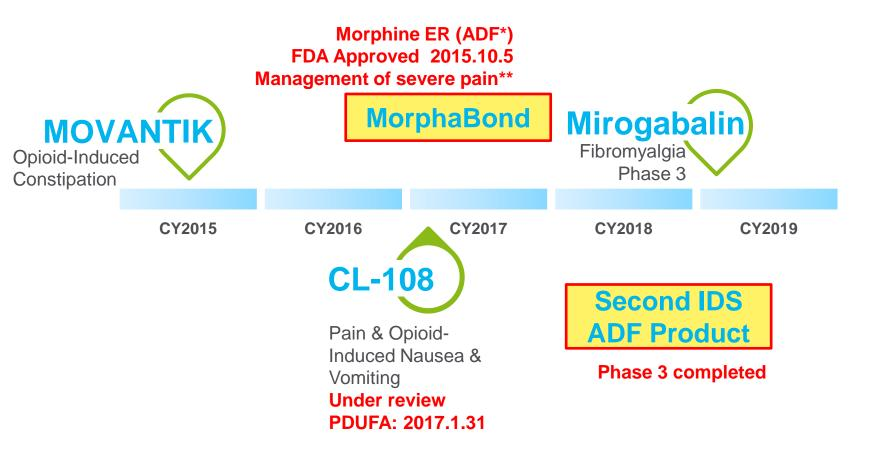




DSI: Expand Pain Franchise



Two ADF products are complementary and requires no additional headcount



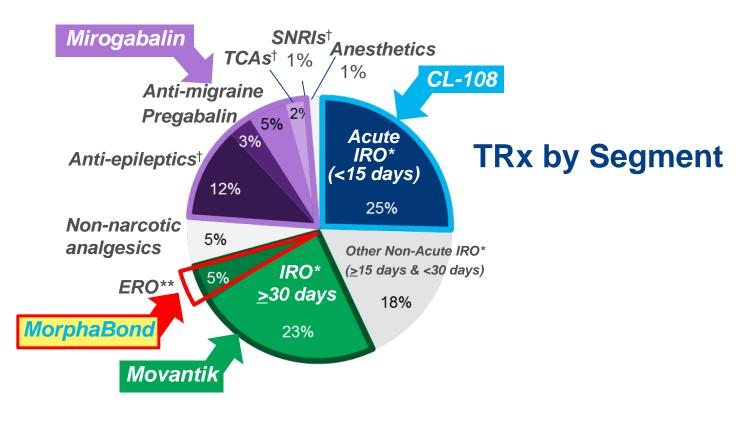
*ADF: Abuse-Deterrent Formulation

**indicated for the management of pain severe enough to require daily, around-the-clock, long-term opioid treatment and for which alternative options are inadequate 31

DSI Pain Franchise: Target Segment



Large Market with Diverse Segments 330~ Million TRx Market size \$28 billion



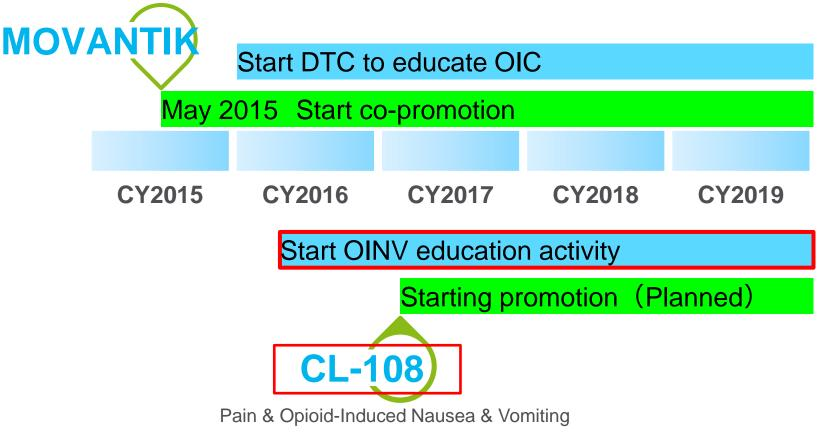
* Immediate-Release Opioid, ** Extended-Release Opioid † Pain management use only

CL-108: Initiate OINV education



Expand DSI presence in Pain management community

Opioid-Induced Constipation



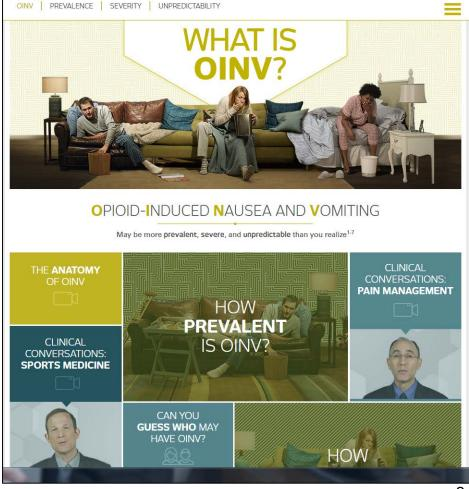
OINV education



August 2016 started multi-channel campaign to educate about OINV for 70,000 HCP

Started as of August 15, 2016





OINV education



Various conventions across the country

UPCOMING EVENTS Come		conventions across to ow for dates and locations	Contraction Contraction Contraction - Contraction Contraction
Convention	2016 Dates	Location	Register at
PAINWeekEnd	11/12-11/13	Woodcliff Lake, NJ	painweek.org
PAINWeekEnd	12/3	Honolulu, HI	painweek.org
Convention	2017 Dates	Location	Register at
PriMed South	2/3-2/5	Fort Lauderdale, FL	pri-med.org

DSI Commitments in Pain Care



Location

Inappropriate usage of opioids (i.e. diversion, misuse, abuse, addiction, or overdose) has become an epidemic in the US.

DSI launched

www.CommitmentsinPainCare.com,

which hosts an overview of our company's approach to responsible pain management and our dedication to being part of the solution to controlled substance abuse as we prepare to enter the opioid marketplace.





Passion for Innovation. Compassion for Patients.™

Daiichi Sankyo, Inc.

About Us Responsibility Research & Development Products M

Home > Responsibility > Commitments In Pain Care

Commitments in Pain Care

Daiichi Sankyo is dedicated to bringing innovative medicines to patients who need relief from their pain. We recognize pain management may require the appropriate use of prescription medicines including controlled substances such as opioids, and that these medicines may be associated with safety concerns such as diversion, misuse, abuse, addiction, or overdose. We are also cognizant of the tragic individual and societal consequences that can result from the improper use of prescription medicines.

We are committed to...

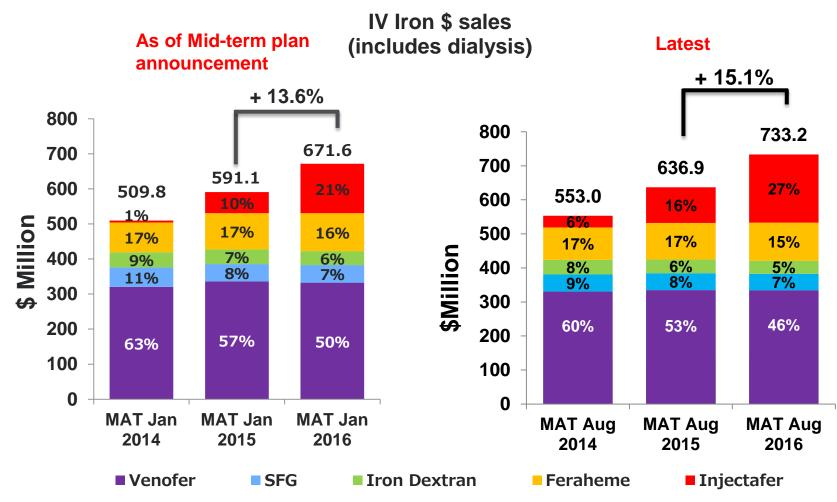


- The well-being and proper treatment of patients who suffer from pain and to providing prescription medicines to treat their pain and other related conditions.
- Educating healthcare providers, patients, families and caregivers on the appropriate use of pain medicines, and recognizing and preventing their potential for diversion, misuse, abuse, addiction, and overdose.

LPI : Growth of Injectafer



Injectafer* drives the growth of US IV Iron Market Market share has reached 27% in terms of MAT



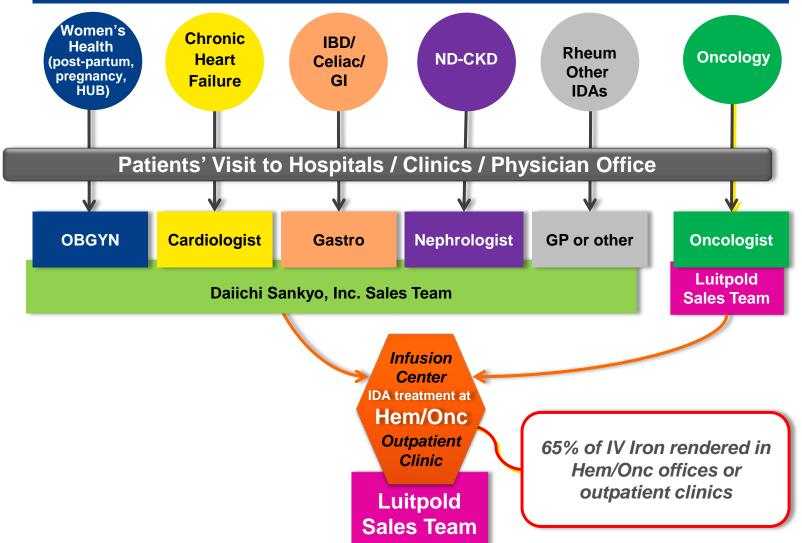
*Injectafer is not indicated for patients who are dialysis dependent

Source: IMS National Sales Perspectives Jan 2016, Aug 2016 (includes all US IV Iron sales in all channels including dialysis chains)

Collaboration between DSI and LPI









Strategic Target 5 : Continuously Generate Innovative Medicine Changing SOC

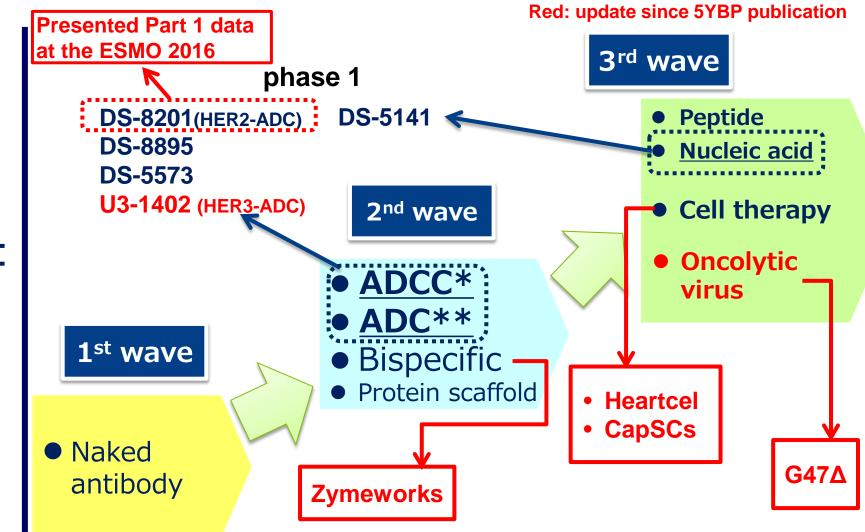
Partnership with Academia and Biotech



Create new drugs in Oncology/New Horizon area	Lung cancer therapeutics	Collaboration with Dana-Farber Cancer Institute to evaluate DS compounds including HER3-ADC	
	Immune-Oncology	Collaboration with AgonOx	
Realize clinical	Oncolytic virus (G47Δ)	Collaboration with Professor Todo, Medical Institute of University of Tokyo	
application of innovative	Bispecific antibody	Collaboration with Zymeworks	
technology	Nucleic acid drug	Ongoing study for Duchenne muscular dystrophy.	
		In-licensed Heartcel from Celixir Ltd. (former Cell Therapy Ltd.)	
	Cell therapy	Research collaboration with Asahikawa Medical University on CapSCs	
	DS originated ADC	DS-8201 (HER 2 -ADC)	
	technology	U3-1402 (HER3-ADC)	
		New information 40	

Progress towards realization for Clinical Application of Innovative Technology





*ADCC: Antibody Dependent Cellular Cytotoxicity **ADC: Antibody Drug Conjugate

Progress in technology



Shareholder Returns

Shareholder Returns



Shareholder Returns Policy during 5YBP*

- Total return ratio: 100% or more
- Annual ordinary dividend: more than 70 JPY
- Flexible acquisition of own shares

* 5YBP: 5-year Business Plan (FY2016 - FY2020)

Acquired our own shares based on the policy

- Acquisition period: From June 21, 2016, to October 24, 2016
- Aggregate amount of acquisition cost: 50.0 billion JPY
- Total number of shares to be acquired: 20.25 million shares



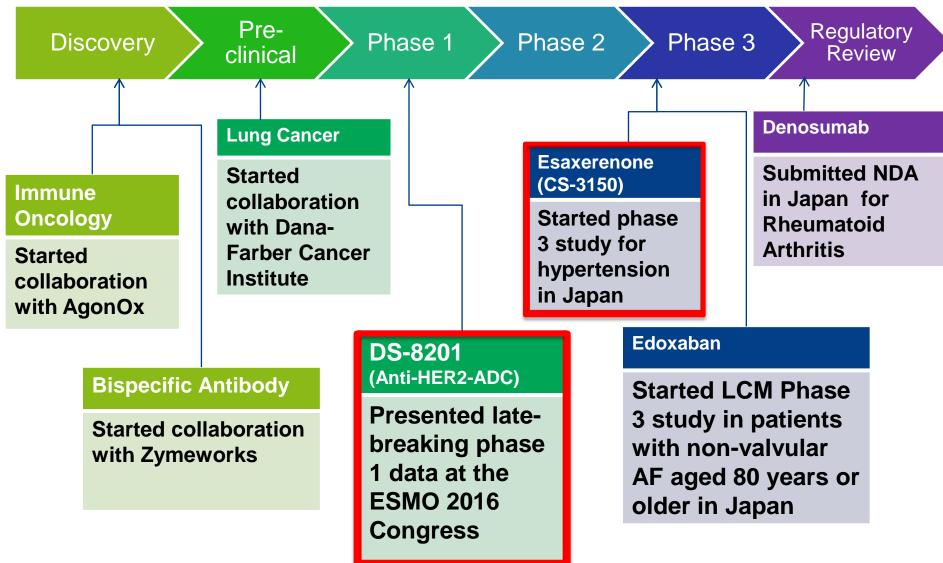
R&D Update

Glenn Gormley MD PhD

Senior Executive Officer Global Head of R&D Daiichi Sankyo Co., Ltd

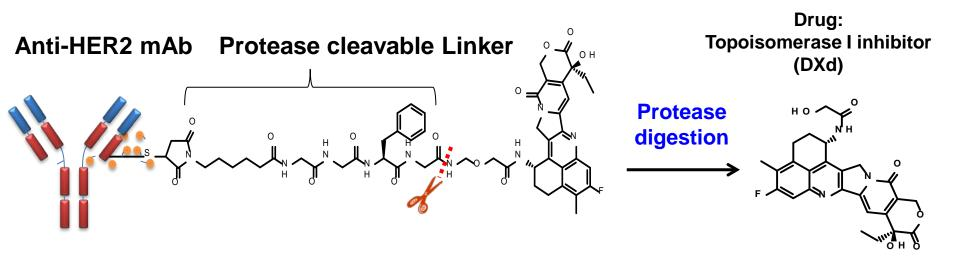
Major Update in R&D Pipeline in Q2 FY2016





DS-8201: Structure



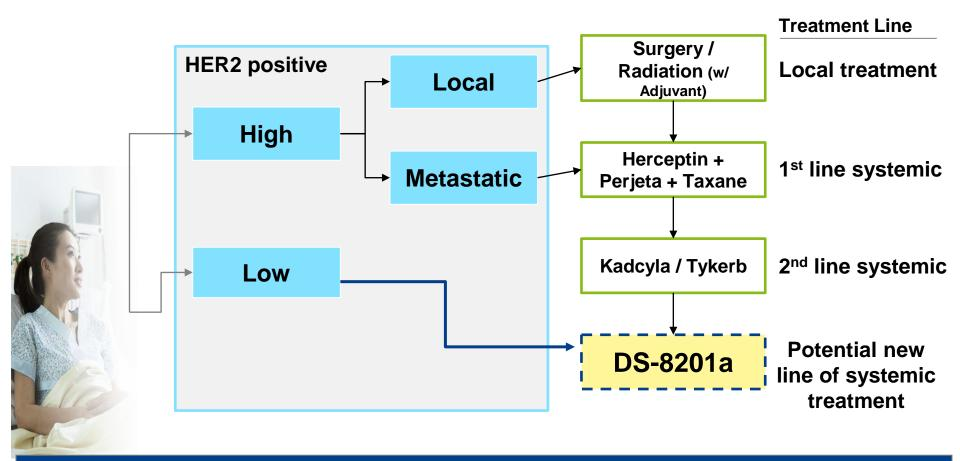


	DS-8201a	Kadcyla (T-DM1)
Antibody	Anti-HER2 mAb	Trastuzumab (Tmab)
Payload	Topoisomerase I inhibitor (DXd)	Tubulin inhibitor (DM1)
DAR [*]	7-8	3.5

Tamura *et al.* Abstract ID 4585 (LBA17), ESMO 2016 * DAR: Average drug-to-antibody Ratio 46

Breast cancer patient journey: No good treatment options for patients who fail Kadcyla or with low HER2 expression





HER2+ patients who fail Kadcyla have no good options for treatment
 HER2 low-expressing patients have few options other than chemo

DS-8201 Phase 1 Study: Study Design



Open Label, Multiple Dose, First-in-Human Study

Part 1: Dose Escalation in Japan

- Advanced/Unresectable or metastatic Breast Cancer or Gastric Cancer or GEJ* adenocarcinoma
- Refractory to or intolerable with standard treatment, or for which no standard treatment is available



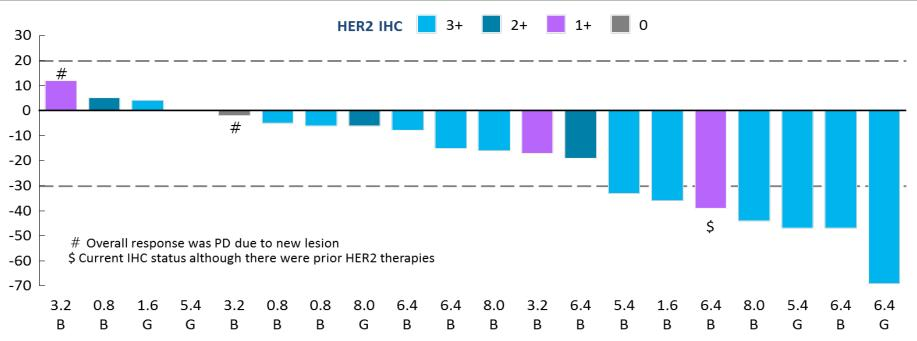
Patient characteristics			
Number of patients treated	22	I	
Age median (range)	66 (38-79)		
Number of Prior Chemotherapy Regimens	5 (1-11)		
(range)		- F	
Tumor type			
Breast	16		
Gastric	5		
Gastroesophageal junction	1		

HER2 Status	
IHC	
0	1
1+	3
2+	3
3+	15
Prior therapy	
Anti-HER2 Therapy	18
Trastuzumab	18
Pertuzumab	5
Lapatinib	4
Kadcyla	13

DS-8201 Phase 1 Study: Efficacy (% change)



Best percent change of tumor volume from baseline



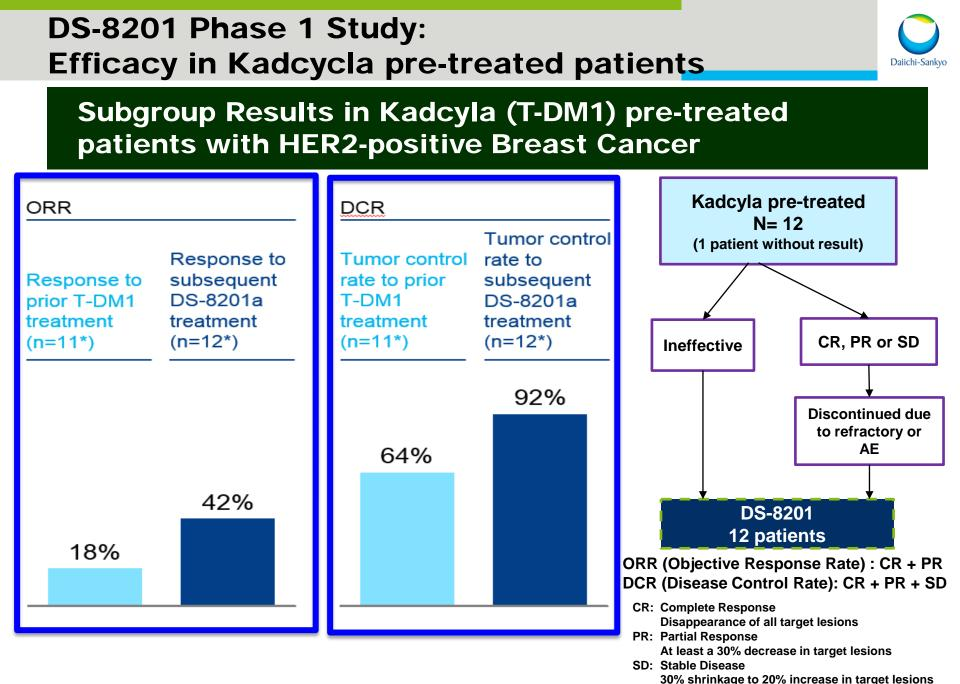
Dose (mg/kg) B: Breast Cancer. G: Gastric Cancer

ORR* was 35% (7 PRs) DCR** was 90%

*ORR (Objective Response Rate) : CR + PR **DCR (Disease Control Rate): CR + PR + SD

- CR: Complete Response Disappearance of all target lesions
- PR: Partial Response At least a 30% decrease in target lesions
- SD: Stable Disease From 30% shrinkage to 20% increase in target lesions

Tamura et al. Abstract ID 4585 (LBA17), ESMO 2016

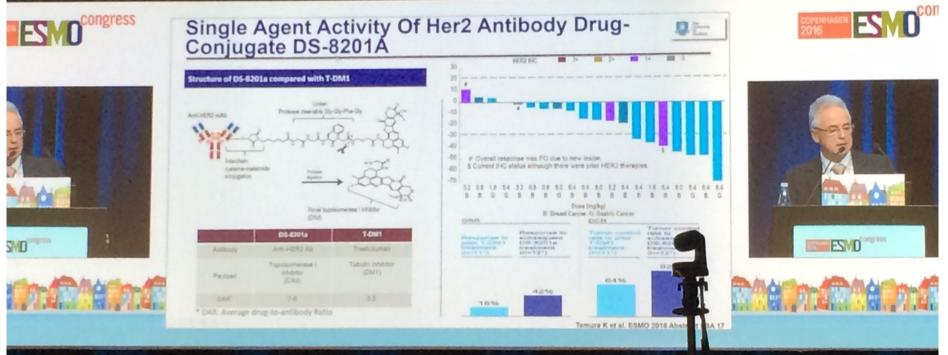




- MTD* was not reached in 0.8~8.0 mg/kg tri-weekly cohorts
 - No DLT**, or cardio toxicities at any dose level so far
- Most common adverse events (AEs) were mild or moderate gastrointestinal and hematological events

*MTD: Maximum Tolerated Dose





"Highlights of ESMO 2016" session

CS-3150 (esaxerenone)

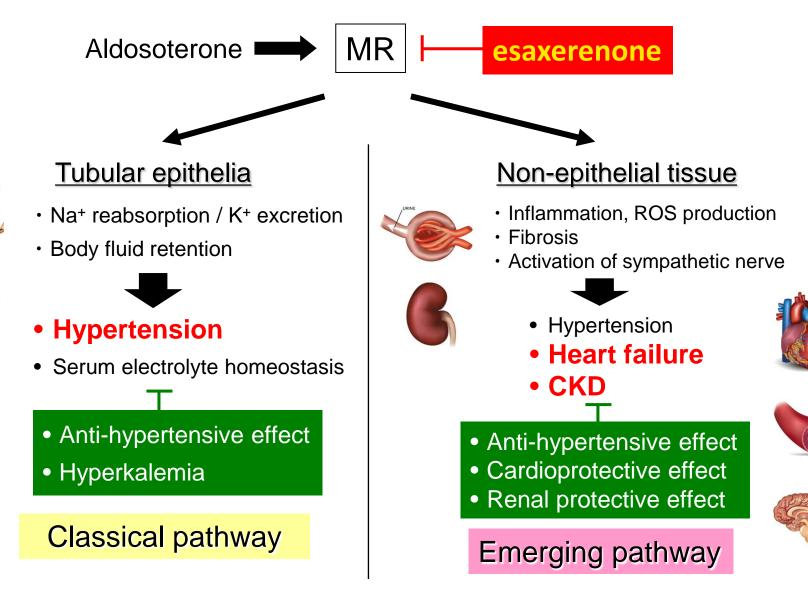


- CS-3150 is a Non-steroidal Mineralocorticoid Receptor (MR) antagonist licensed from Exelixis with :
 - High MR selectivity
 - Superior preclinical MR antagonistic effects vs eplerenone
 - Long half-life (20hrs)

- Target indication and development status in Japan
 - Hypertension : Phase 3 studies on-going
 - Diabetic nephropathy (DN) : Phase 2b study finished

Esaxerenone: MOA





Unmet Medical Need in Diabetic Nephropathy (DN)



- There is an Increased incidence in patients diagnoss with diabetes and one third develop DN¹
- Without appropriate treatment at an early stage, patients often progress to renal failure which can require hemodialysis²⁾
- Medical cost of hemodialysis in Japan exceeds 1.84 T JPY per year³⁾
- Only two drugs, losartan and imidapril, are available for treatment of DN in Japan

There is a significant need for new innovative therapies to treat early Diabetic Nephropathy

Reference: 1) According to International Diabetes Federation

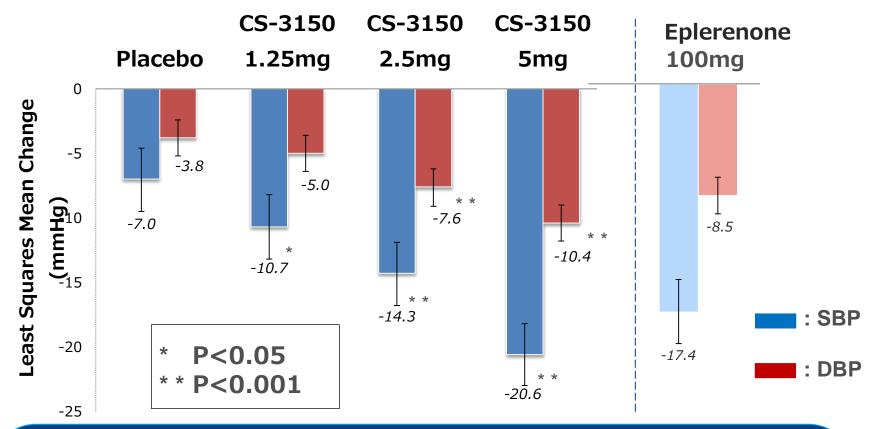
2) Evidence-based Practice Guideline for the Treatment for Diabetes in Japan 2013 (Japan Diabetes Society)

Esaxerenone: Hypertension

Daiichi-Sankyo

Phase 2b Study Results

change from baseline in sitting blood pressure at the end of treatment



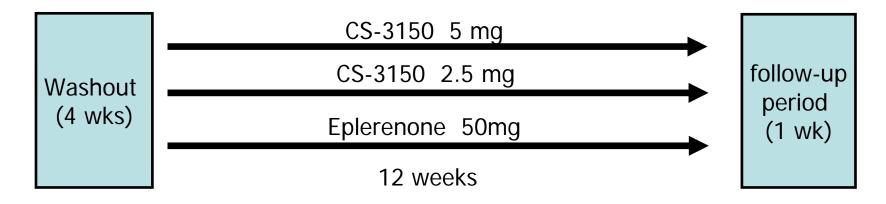
• There was a clear dose-response.

• Significant antihypertensive effects vs placebo in both SBP and DBP are observed at 2.5mg and 5mg once daily.

Esaxerenone: Hypertension



Japan phase 3 study design



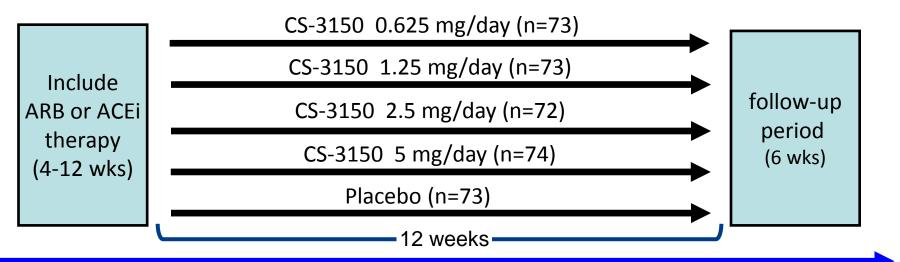
Objectives	Primary objective: non-inferior antihypertensive effect to EPLERENONE		
Duration	Washout: 4 weeks, Treatment: 12 weeks		
Sample size	930 pts.(310 pts./group)		
Findinginte	Primary endpoint: sitting SBP / DBP		
Endpoints	Safety endpoint: hyperkalemia incidence (sK: ≥5.5mEq/L)		

Anticipated TLR: H2 FY2017

Esaxerenone: Diabetic Nephropathy (DN)



Japan phase 2b study



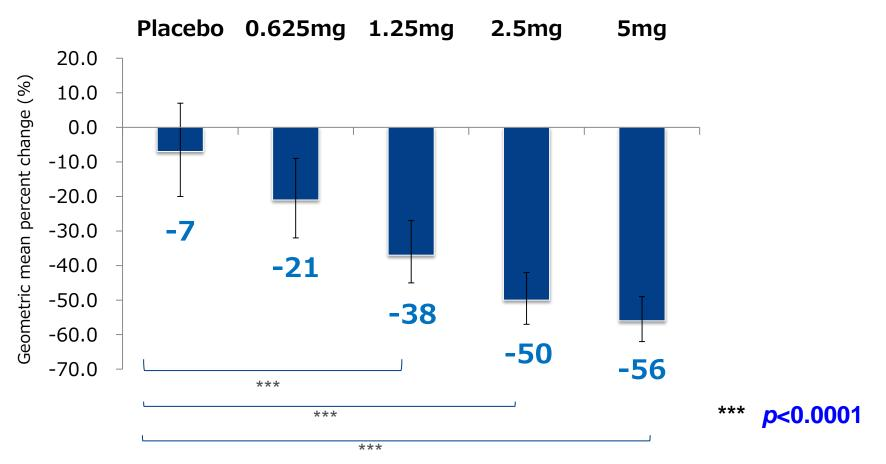
ARB or ACEi

Objective	dose-dependent efficacy and safety in T2DM with microalbuminuria
Subject	T2DM, UACR: ≥ 45 <300(mg/g·Cr), eGFR: ≥30 (mL/min/1.73m²),
Sample size	365 pts.
Study Endpoints	 Primary: ⊿ UACR from baseline, Safety: hyperkalemia rate (sK: ≥5.5mEq/L)

Primary Endpoint: UACR*change from baseline at end of treatment



***UACR: Urine Albumin-to-Creatinine Ratio**



Significant UACR reduction vs placebo on top of ARB / ACEi confirmed in 1.25, 2.5, and 5 mg/day by 12 weeks treatment.

Safety data for DN study



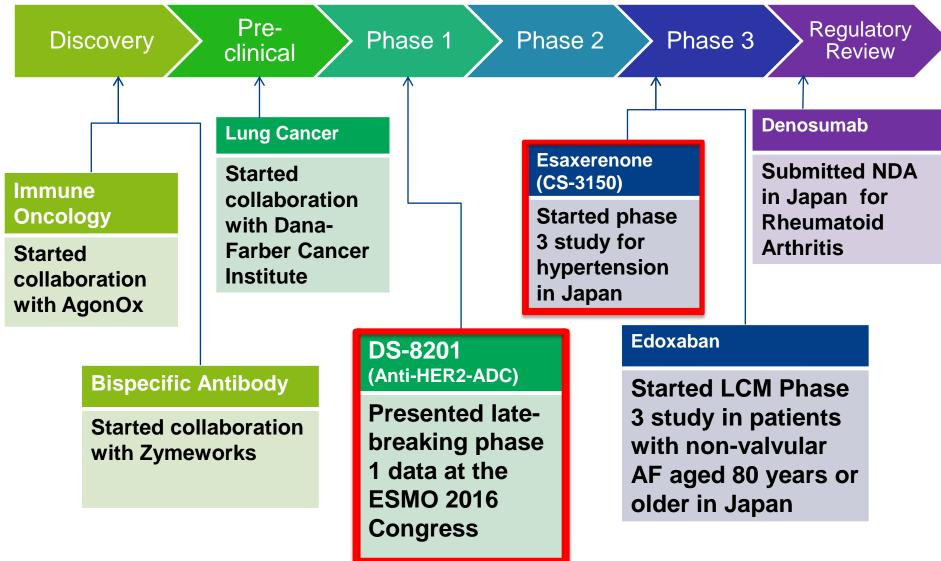
Incidence of Hyperkalemia

	Placebo N=72	0.625 mg N=71	1.25mg N=72	2.5 mg N=70	5.0mg N=73
	n	n	n	n	n
Confirmed Hyperkalemia Serum $K \ge 6.0 \text{ mEq/L or}$ two Successive Measurements of Serum $K \ge 5.5 \text{ mEq/L}$	1	2	2	2	7

Confirmed hyperkalemia was comparable to placebo at 0.625-2.5mg but numerically greater than placebo in 5mg treatment group

Major Update in R&D Pipeline in Q2 FY2016





Reference



Major R&D milestone events



Project	Indication/Study	Event	Target
CL-108	Pain/Opioid-induced nausea and vomiting (US)	Approval	PDUFA date Jan. 31, 2017
Denosumab	Rheumatoid arthritis (JP)	Approval	FY2017
CHS-0214 (etanercept BS)	Rheumatoid arthritis (JP)	NDA	FY2016
Tivantinib	METIV • HCC Hepatocellular carcinoma Phase 3 study (US/EU)	TLR	CY2017 H1
Mirogabalin	Fibromyalgia Phase 3 study (US/EU)	TLR	CY2017 H1
Quizartinib	QuANTUM-R AML 2 nd line treatment Phase 3 study (US/EU/Asia)	DMC interim analysis	CY2017 H1
DS-8500	Type 2 Diabetes phase 2b study (JP) (US)	TLR	FY2016 Q4 FY2017 H1
Red: update during	0.02 EY2016	TLR [,]	*: Top Line Results

Red: update during Q2 FY2016

TER : TOP LINE RESULTS

Major R&D Pipeline

As of October 2016



Therapeutic area	Phase 1	Phase 2	Phase 3	Application
Oncology	 DS-3032 (US/JP) (MDM2 inhibitor) PLX7486 (US) PLX7486 (US) (FMS / TRK inhibitor) PLX8394 (US) (BRAF inhibitor) DS-6051 (US/JP) (Anti-B7-H3 antibody) DS-6051 (US/JP) (Anti-HER2 ADC) PLX9486 (US) U3-1784 (EU) (Anti-FGFR4 antibody) DS-3201 (JP) (EZH1/2 inhibitor) PLX73086 (US) U3-1402 (JP) (Anti-HER3 ADC) PLX51107 (US) (BRD4 inhibitor) 	 Patritumab (EU) (U3-1287 / Anti-HER3 antibody) Pexidartinib (US) (PLX3397 / CSF-1R/KIT/FLT3-ITD inhibitor) DS-1647 (JP) (Glioblastoma / G47∆ virus) 	 Tivantinib (US/EU) (ARQ 197 / HCC / MET inhibitor) Denosumab (JP) (AMG 162 / Breast cancer adjuvant / Anti-RANKL antibody) Nimotuzumab (JP) (DE-766 / Gastric cancer / Anti-EGFR antibody) Vemurafenib (US/EU) (PLX4032 / Melanoma Adjuvant / BRAF inhibitor) Quizartinib (US/EU/Asia) (AC220 / AML-2nd / FLT3-ITD inhibitor) Quizartinib (US/EU/Asia) (AC220 / AML-1st / FLT3-ITD inhibitor) Pexidartinib (US/EU) (PLX3397 / TGCT / CSF-1R/KIT/FLT3-ITD inhibitor) 	
Cardiovascular- Metabolics	 DS-1040 (Acute ischemic stroke / TAFIa inhibitor) DS-2330 (Hyperphosphatemia) DS-9231/TS23 (Thrombosis / α2-PI inactivating antibody) DS-9001 (Dyslipidemia / Anti-PCSK9 Anticalin-Albumod) 	 Esaxerenone (JP) (CS-3150 / DM nephropathy / MR antagonist) DS-8500 (JP/US) (Diabetes / GPR119 agonist) 	 Edoxaban (JP) (DU-176b / AF / FXa inhibitor) Prasugrel (JP) (CS-747 / Ischemic stroke / Anti- platelet agent) Esaxerenone (JP) (CS-3150 / Hypertension / MR antagonist) 	 Edoxaban (ASCA etc.) (DU-176b / AF / FXa inhibitor) Edoxaban (ASCA etc.) (DU-176b / VTE / FXa inhibitor)
Others	 DS-1971 (Chronic pain) DS-1501 (Osteoporosis / Anti-Siglec-15 antibody) DS-7080 (US) (AMD / Angiogenesis inhibitor) DS-2969 (<i>Clostridium difficile</i> infection /GyrB inhibitor) DS-5141 (JP) (DMD / ENA oligonucleotide) VN-0102/JVC-001 (JP) (MMR vaccine) 	Laninamivir (US/EU) (CS-8958 / Anti-influenza / out-licensing with Biota)	 Mirogabalin (US/EU) (DS-5565 / Fibromyalgia / α2δ ligand) Mirogabalin (JP/Asia) (DS-5565 / DPNP/ α2δ ligand) Mirogabalin (JP/Asia) (DS-5565 / PHN / α2δ ligand) Hydromorphone (JP) (DS-7113 / Cancer pain / Opioid μ- receptor regulator) <injection></injection> CHS-0214 (JP) (Etanercept BS / Rheumatoid arthritis / TNFα inhibitor) VN-0105 (JP) (DPT-IPV / Hib vaccine) 	 Hydromorphone (JP) (DS-7113 / Cancer pain / Opioid µ-receptor agonist)<oral></oral> CL-108 (US) (Acute pain / Opioid µ-receptor agonist) Intradermal Seasonal Influenza Vaccine (JP) (VN-100 / prefilled i.d. vaccine for seasonal flu) VN-0107/MEDI3250 (JP) (Nasal spray flu vaccine) Denosumab (JP) (AMG 162 / Rheumatoid arthritis / Anti-RANKL antibody)

DS R&D Day 2016



Date: December 13, 2016 (15:30 – 17:00)

Location: Daiichi Sankyo Co. Ltd Nihonbashi HQ

Speakers:

Dr. Glenn Gormley (Sr. Executive Officer, Global R&D head) Dr. Antoine Yver (Global head of Oncology R&D, Head of Daiichi Sankyo Cancer Enterprise) and Others **Contact address regarding this material**

Daiichi Sankyo Co., Ltd. Corporate Communications Department

TEL: +81-3-6225-1126